The Amazing Grace Training Program. By Gary A Guth

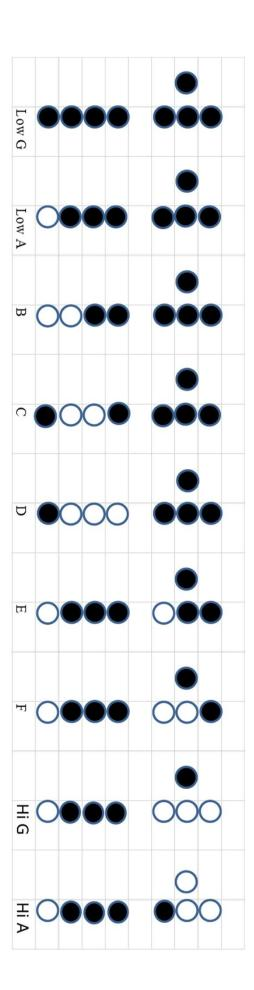
Hands should be: Flat & Straight,



And Slightly Angled Downward.



The Bagpipe Fingering Char



Music is written on 5 lines and 4 spaces, known as the "staff". These lines and spaces have no value at all unless there is a "clef" placed at the beginning. The "Treble or G Clef" is used in bagpipe music. This is the same clef as the piano, clarinet, trumpet and guitar. When the Treble Clef is placed on the staff, it gives value to the lines and spaces. The lines from the bottom up are **E G B D F**. If you remember "**Every Good Bagpiper Does Fingering**" you'll remember the lines. The Spaces spell the word **F A C E**. The **Bagpipe Scale only has 9 notes** starting with Low G and going up to High A. The higher the note on the staff, the higher the pitch or sound.


Musical Terms

The Staff



Notation Exercise

Gary A Guth



Rhythm & Meter

Rhythm describes how long we hold the notes in a particular position. Here are some basic definitions:

Bar Line-divides the tunes into equal parts or measures

Measure –the distance between the bar lines

Meter Signature -the fraction at the beginning of any musical composition that tells us how many beats in the measure and what kind of note gets one beat. These are our choices of Meter Signatures:

2 2 3 4 6 9 -number of beats in the measure

2 4 4 8 8 -kind of note that gets one beat

Below are the different types of notes and their values:



Below the 16th notes are some syllables. If you read them all those are how you say the 16th notes. To read the other notes just match up the syllable with the corresponding note. You can hear examples of these syllables verbalized on the CD in this packet. On the next page are the various rhythm patterns used in music. Practice saying these out loud. You should warm up with these everyday so that they become part of your musical existence. You should get in the habit of marching in place tapping your feet left right. Beat 1 is always the left foot.

Rhythm Patterns

Gary A Guth





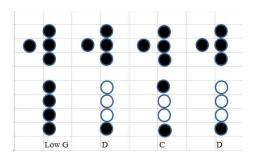
ti TA ta ti TA ta ti TA ta

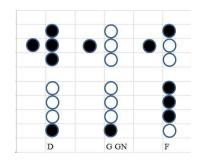
Amazing Grace Prep Drills

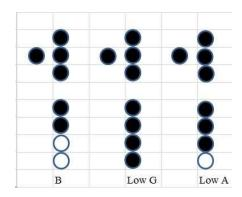
Gary A Guth

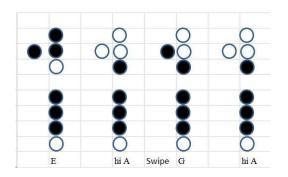


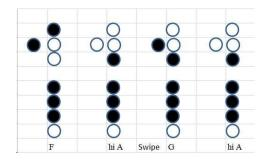
Fingering Charts for Prep Drills

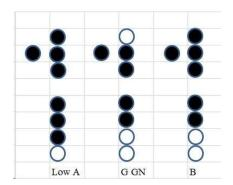


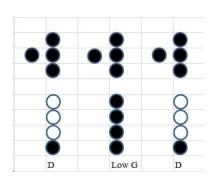












Amazing Grace

Arranged by Gary A Guth

